
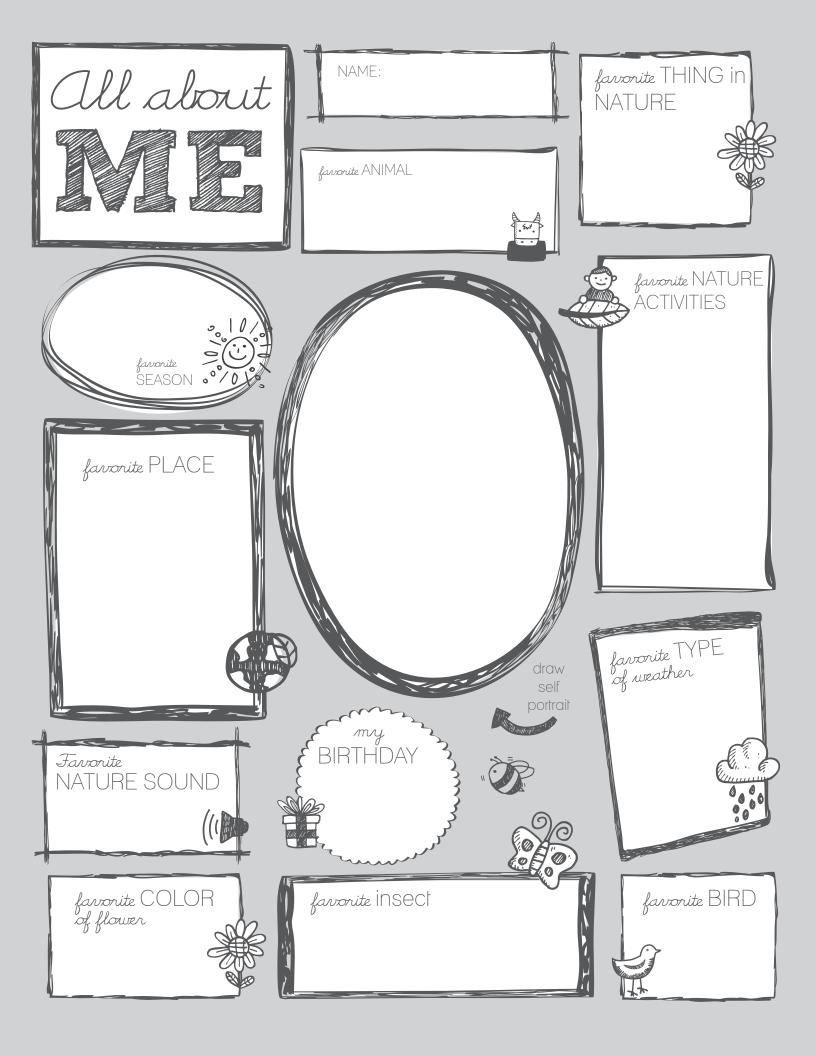



NATURE NOTEBOOK









LEAVES UP-CLOSE

ves. How do the le	breeze, take a few aves sound?	minutes to clo	se your ey	es and liste	n to the wind in t	he
study the pattern	leaves transport i					
l, created those p	atterns.					
aw the vei	n patterns	of two di	ferent	leaves	5.	
aw the vei		of two dif	ferent	leaves	.	
aw the vei		of two dif	ferent	leaves	} .	
aw the vei		of two dif	ferent	leaves	} .	
aw the vei		of two dif	ferent	leaves	}	
aw the vei		of two dif	ferent	leaves		

Draw the veins of a leaf here.

Draw the veins of a leaf here.



Find three amazing trees. Write interesting facts about them below. Draw them, or paste pictures of them.

)

Make A Space More Beautiful:

Just as God created beauty on this earth, He wants us to make things beautiful too!

Draw a picture of the original space, or take a picture and glue it on this page. Then write what you are going to do to make the space more beautiful.

BEFORE	

This could take a day or several months. You could choose a garden area, the space within a flower pot, a corner of your yard, and so on. You could even do service by helping weed a needy neighbor's flower bed or picking up trash in an area of your community.

Collect three different types of leaves. Draw the leaves in the blank boxes or glue them in the boxes. Write the type of leave edge for each leaf.

TYPE	Lobed Serrated	Notched Smooth

100 © Jenny Phillips

Nature Color Bingo:

Try to fill an entire row vertically, horizontally, or diagonally.

Go on a nature hunt to find colors in nature. As you find colorful things in nature, draw what you see.







(If you don't live in an area with changing seasons, use your imagination.)
Snow falling silently from the skyIcicles glistening in the sun
The whistle of the wind
The cold air on your face
Grey and white skies
Frozen lakes Regultiful, baro troop algoring until paring
Beautiful, bare trees sleeping until springThe world covered in white
The world covered in write
Choose one of the items above to draw.

What do you like about winter? Check all that apply.







Using Your Senses

While in nature, describe something you can

(6)	

Winter Bingo:

Try to fill an entire row vertically, horizontally, or diagonally.

Find and draw items as you see them.



WINTER POETS

Read these poems about winter, and circle your favorite poem on the page.Write your own poem about winter.

February Twilight

Sara Teasdale

I stood beside a hill Smooth with new-laid snow, A single star looked out From the cold evening glow. There was no other creature That saw what I could see--I stood and watched the evening star As long as it watched me.

I Heard a Bird Sing

Oliver Herford

I heard a bird sing
In the dark of December
A magical thing
And sweet to remember.

"We are nearer to Spring
Than we were in September,"
I heard a bird sing
In the dark of December.

Snowflakes

LeRoy F. Jackson

The snowflakes are falling by ones and by twos; There's snow on my jacket, and snow on my shoes; There's snow on the bushes, and snow on the trees--It's snowing on everything now, if you please.

January

Anonymous

January sparkles.
January's bold.
January huffs and puffs.
January's cold.

Snow Towards Evening

Melville Cane

Suddenly the sky turned gray,
The day,
Which had been bitter and chill,
Grew soft and still.
Quietly
From some invisible blossoming tree
Millions of petals cool and white
Drifted and blew
Lifted and flew,
Fell with the falling night.

The Frosted Pane

Evaleen Stein

When I wakened, very early,
All my window-pane was pearly
With a sparkling little picture traced
in lines of shining white;
Some magician with a gleaming
Frosty brush, while I was dreaming,
Must have come and by the starlight
worked through all the quiet night.



What do you like about spring? Check all that apply. (If you don't live in an area with distinct season changes, use your imagination.)	
The blossoms on the trees	
The grass turning green again	
The smell of flowers	
White clouds drifting in a blue sky	
Watching bugs	
The warm sunshine on my skin	
Singing birds	
The trees coming alive with green leaves	

Spring Bingo:

Try to fill an entire row vertically, horizontally, or diagonally.


Find and draw items as you see them.

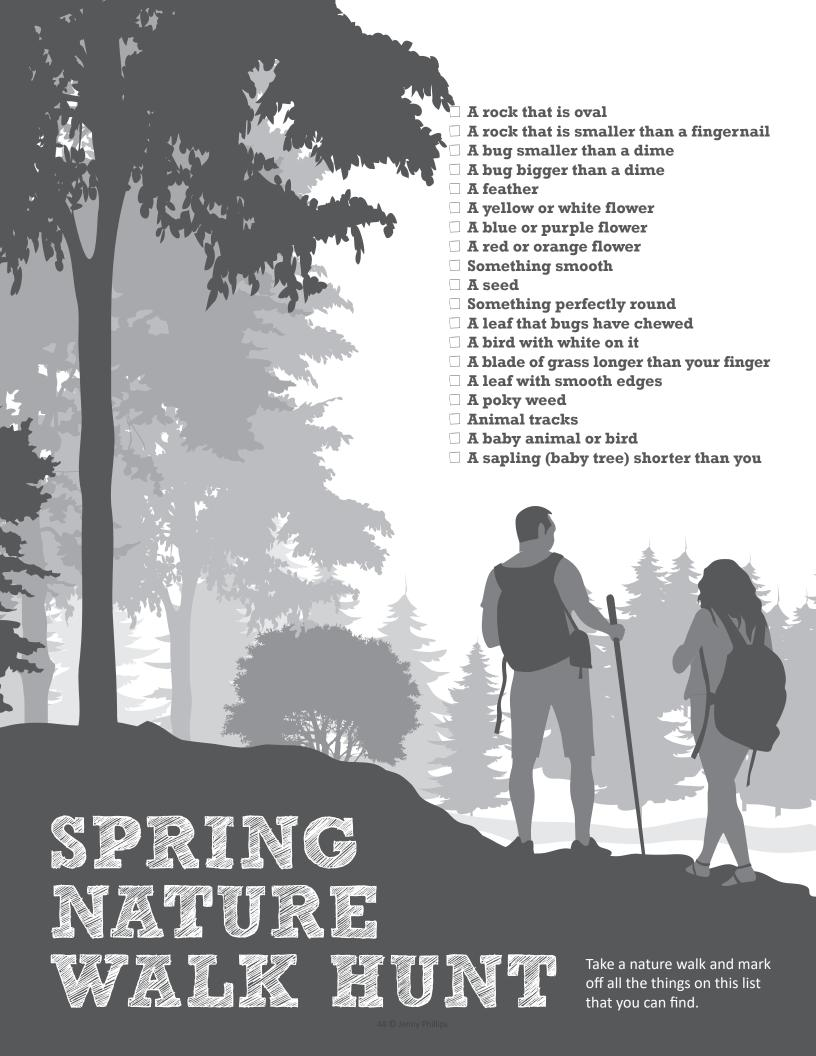




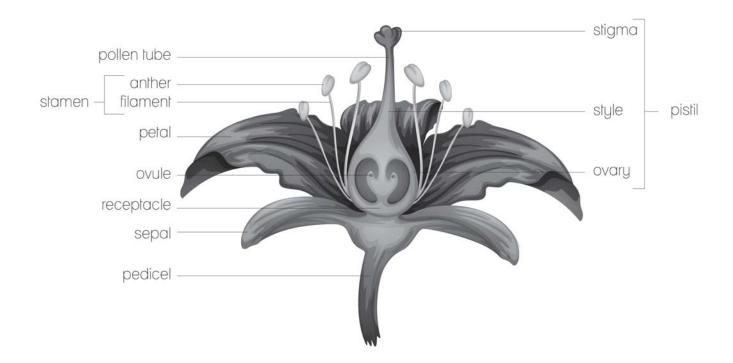
Almost all plants grow from seeds, but they come in many different forms. Go on a hunt for seeds.

Tape or glue seeds that you find in nature in the boxes below.





FLOWER PARS




Find a flower, illustrate it, and label at least three parts of the flower.

Sample

Flower Facts:

From the soft, delicate petals to the lovely smells, flowers are amazing creations!



Flowers are the bloom or blossom of a plant. When you take time to study the tiny details of a delicate, colorful flower, it is hard not to feel wonder and awe. Read these amazing facts:

In the 1600s, tulips were so valued that they were worth more than gold!

The green florets on broccoli stalks are actually flowers that have not yet matured. If they are left to grow, they eventually open into tiny yellow flowers.

Flowers were used to communicate feelings in Victorian times. For example, a pink carnation meant, "I'll never forget you." A yellow hyacinth meant, "I'm jealous." A purple hyacinth meant, "I'm sorry,"

TREPOETS

Read these poems about trees, and circle your favorite poem on the page. Write your own poem about trees.

Trees

Joyce Kilmer

I think that I shall never see A poem lovely as a tree.

A tree whose hungry mouth is prest Against the sweet earth's flowing breast;

A tree that looks at God all day, And lifts her leafy arms to pray;

A tree that may in summer wear A nest of robins in her hair;

Upon whose bosom snow has lain; Who intimately lives with rain.

Poems are made by fools like me, But only God can make a tree.

Our Tree

Marchette Chute

When spring comes round, our apple tree Is very full of flowers,
And when a bird sits on a branch
The petals fall in showers.

When summer comes, our apples tree Is very full of green,
And everywhere you look in it
There is a leafy screen.

When autumn comes, our apple tree Is full of things to eat.
The apples hang from every branch To tumble at our feet.

When winter comes, our apple tree Is full of snow and ice
And rabbits come to visit it.
We think our tree is nice.

Open House

Aileen Fisher

If I were a tree I'd want to see a bird with a song on a branch of me.

I'd want a quick little squirrel to run up and down and around, for fun.

I'd want the cub of a bear to call, and a porcupine, big, and a tree toad, small.

I'd want a katydid out of sight on one of my leaves to sing at night.

And down by my roots I'd want a mouse with six little mouselings in her house.

Trees

Aileen Fisher

Trees just stand around all day and sun themselves and rest.

They never walk or run away and surely that is best.

For otherwise how would a squirrel or robin find its nest?



Field Notes:

Find a quiet place outside away from distractions so that you can observe the season.

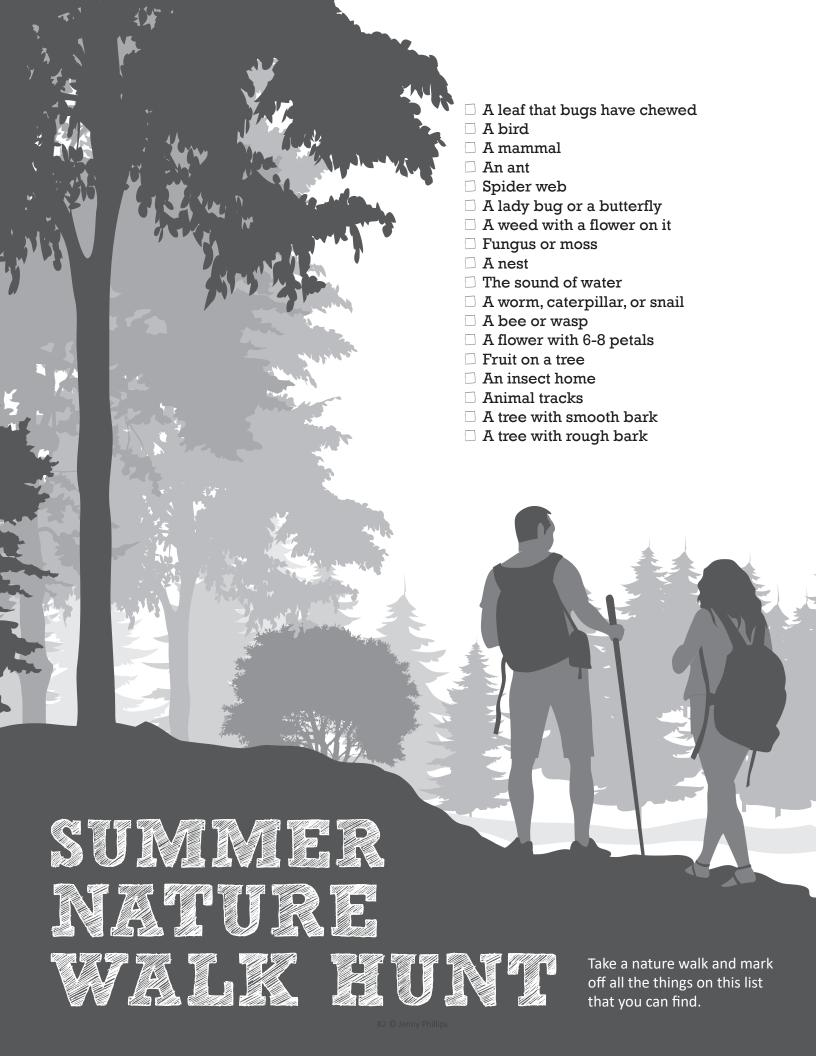
What season is it?	
How can you tell?	
Describe the weather today.	
	············
Is there anything that you never noticed before?	
	······

Summer Bingo:

Try to fill an entire row vertically, horizontally, or diagonally.


Find and draw items as you see them.





Bird Facts:

Birds are one of God's marvelous creations. There are so many fascinating things to learn about birds.



Birds are amazing creatures. They are found nearly everywhere in the world. There are over 10,000 different types of birds. It is incredible that God created such a variety of birds for us to study and enjoy. If it took you one day to create a new bird, it would take 27 years to create 10,000 different kinds of birds. That is just another reminder of the wonder of God's creations.

Observe some birds for at least 10 minutes. How do they interact with each other? What do they spend time doing? What is interesting about them? Write and illustrate your observations.



Observe some birds for at least 10 minutes. Write and illustrate your observations.
